

CITIES PLAY A VITAL ROLE IN THE STATE'S ECONOMY.



Georgia cities comprise only **9%** of the land area in Georgia.



Cities contain 45% of the population in Georgia.



73% of Georgia cities have a population of 5,000 or less.

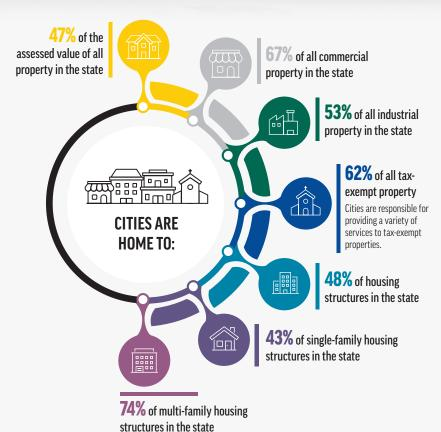


Cities account for 91% of GDP in Georgia.



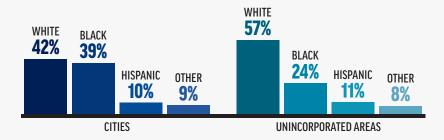
Cities provide 70% of jobs in Georgia.

The population in Georgia cities increases during the daytime by **24%** due to commuting, and cities provide services (water, sewer, fire and police protection, etc.) to both daytime and resident populations.



CITIES ARE INCLUSIVE AND VIBRANT. THEY ARE HOME TO OPPORTUNITIES AND SERVICES FOR A MORE DIVERSE GROUP OF RESIDENTS.

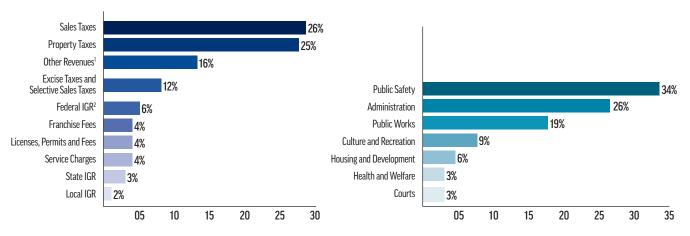
RACIAL DISTRIBUTION OF POPULATION





THE VALUE OF **GEORGIA'S CITIES** 2025

LOCAL GOVERNMENTS ARE INVESTING IN THE FUTURE:



MUNICIPAL REVENUES BY SOURCE, FY2023

MUNICIPAL EXPENDITURES BY CATEGORY, FY2023

Other Revenues is a section of the Report of Local Government Finances (RLGF) that covers at least 17 different types of fees, fines and sources of revenue not captured in the other categories.

2IGR refers to intergovernmental revenues.

SPLOST AND TSPLOST REVENUES

95%

of SPLOST referenda have been approved by local voters since 2001. 10.3

billion dollars in SPLOST revenues were distributed to local governments to pay for voterapproved capital projects over the last 5 years (2020-2024). 42

Georgia counties have a Single County TSPLOST in place (as of January 2025).



regions have implemented a Regional (TIA) TSPLOST (as of January 2025). 106

counties are either in a Single County TSPLOST or TIA Region (as of

January 2025).

Funds will not be enough - a strong, long-term partnership between local, state and federal governments is needed to address local infrastructure needs statewide.

